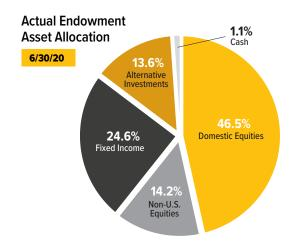
Annual Stewardship Report | Endowment Progress and Statistics 2019-20



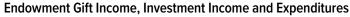
Endowment Market Values 2015-2020



Market value is the actual worth of the endowment portfolio, or the amount our total investments would sell for in the marketplace, as of June 30 of each fiscal year.

For a list of Frequently Asked Questions, Glossary of Terms, and Abbreviated Financial Statements, please visit towson.edu/tufoundation.









Total Remaining Financial Need After Gift Aid

TOTAL NEED \$211.7 million

UNMET NEED

\$134.7 million

(Grants/Scholarships/Waivers)*

\$250

\$200

\$150

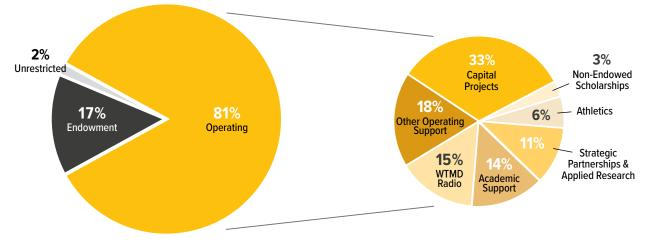
\$100

\$50

Ś0

with financial need.





2019-20 STATISTICS



TOTALING

STUDENTS RECEIVED EMERGENCY AWARDS **TOTALING** \$285,615



AS OF 6/30/20 **ENDOWMENT PORTFOLIO**

TU's undergraduate students THEIR AVERAGE UNMET NEED IS OVER \$12,300