TOWSON FACT SHEET FALL 2021 Office of Institutional Research | Office of the Provost

FALL TERM ENROLLMENT

| HEAD COUNT | 2017 | 2018 | 2019 | 2020 | 2021 |
|---------------|--------|--------|--------|--------|--------|
| Undergraduate | 19,596 | 19,818 | 19,619 | 18,730 | 17,907 |
| Graduate | 3,109 | 3,105 | 3,090 | 3,187 | 2,949 |
| TOTAL | 22,705 | 22,923 | 22,709 | 21,917 | 20,856 |
| FTE* | 19,298 | 19,532 | 19,382 | 18,705 | 17,654 |

^{*}Full-Time Equivalency

| UNDERGRADUATE BY LEVEL | | | |
|------------------------|--------|--|--|
| Freshmen | 3,578 | | |
| Sophomores | 3,389 | | |
| Juniors | 5,040 | | |
| Seniors | 5,602 | | |
| Other* | 298 | | |
| TOTAL | 17,907 | | |

*Other undergraduates include non-degree-seeking students and those seeking additional bachelor's degrees.

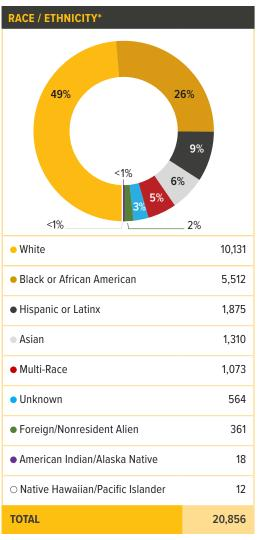
| RESIDENCY* | UNDERGRAD | GRAD |
|--------------------|-----------|------|
| MD Residents | 89% | 86% |
| Out-of-State Resid | lents 9% | 10% |
| Foreign Students | 1% | 4% |

^{*}Residency at time of application.

| HONORS COLLEGE ENROLLMENT* | |
|----------------------------|-----|
| Business & Economics | 88 |
| Education | 30 |
| Fine Arts & Communication | 106 |
| Health Professions | 122 |
| Liberal Arts | 201 |
| Science & Mathematics | 205 |
| Undeclared | 12 |
| TOTAL | 764 |

^{*}Represents an All Majors count; Honors head count = 688.

| GENDER | MEN | WOMEN |
|---------------|-------|--------|
| Undergraduate | 7,252 | 10,655 |
| Graduate | 675 | 2,274 |
| TOTAL | 7,927 | 12,929 |

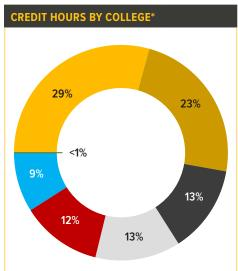






^{*}Percentages are rounded and may not equal 100.

STUDENT CREDIT HOURS




| Liberal Arts | 75,673 |
|---|---------|
| Science & Mathematics | 60,733 |
| ● Health Professions | 34,049 |
| Business & Economics | 33,324 |
| ● Fine Arts & Communication | 31,476 |
| Education | 23,187 |
| • Other** | 1,135 |
| TOTAL | 259,577 |

^{*}Percentages are rounded and may not equal 100.

| CAREER | |
|---------------|---------|
| Undergraduate | 240,731 |
| Graduate | 18,846 |
| TOTAL | 259,577 |

| INSTRUCTION LOCATION | |
|----------------------|---------|
| Main Campus | 219,208 |
| Off-Campus | 6,214 |
| Online | 34,155 |
| TOTAL | 259,577 |





DEGREES & CERTIFICATES

| ТҮРЕ | 2017 | 2018 | 2019 | 2020 | 2021 |
|--------------|-------|-------|-------|-------|-------|
| Bachelor's | 4,628 | 4,609 | 4,619 | 4,701 | 4,628 |
| Master's | 920 | 906 | 887 | 829 | 989 |
| Doctorate | 36 | 28 | 23 | 28 | 30 |
| DEGREE TOTAL | 5,584 | 5,543 | 5,529 | 5,558 | 5,647 |
| Certificates | 245 | 189 | 183 | 219 | 217 |
| TOTAL | 5,829 | 5,732 | 5,712 | 5,777 | 5,864 |

^{**}Other includes Honors College