**FACT SHEET** FALL 2022 Office of Institutional Research | Office of the Provost

## FALL TERM ENROLLMENT

HEAD COUNT	2018	2019	2020	2021	2022
Undergraduate	19,818	19,619	18,730	17,907	16,861
Graduate	3,105	3,090	3,187	2,949	2,932
TOTAL	22,923	22,709	21,917	20,856	19,793
FTE*	19,532	19,382	18,705	17,654	16,857

\*Full-Time Equivalency

UNDERGRADUATE BY LEVEL			
Freshmen	3,866		
Sophomores	3,236		
Juniors	4,503		
Seniors	4,988		
Other*	268		
TOTAL	16,861		

\*Other undergraduates include non-degree-seeking students and those seeking additional bachelor's degrees.

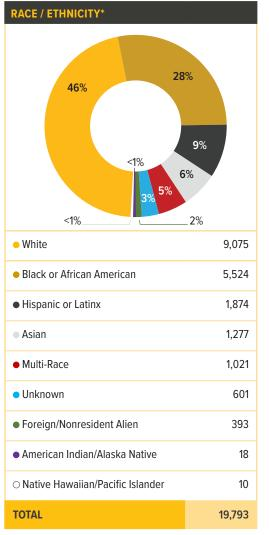
<b>RESIDENCY*</b>	UNDERGRAD	GRAD
MD Residents	90%	86%
Out-of-State Res	idents 8%	10%
Foreign Students	5 2%	4%

\*Residency at time of application. \*Percentages are rounded and may not equal 100.

HONORS COLLEGE ENROLLMENT*	
Business & Economics	85
Education	32
Fine Arts & Communication	93
Health Professions	107
Liberal Arts	193
Science & Mathematics	206
Undeclared	0
TOTAL	716

\*Represents an All Majors count; Honors head count = 661.

GENDER	MEN	WOMEN	
Undergraduate	6,978	9,883	
Graduate	664	2,268	
TOTAL	7,642	12,151	

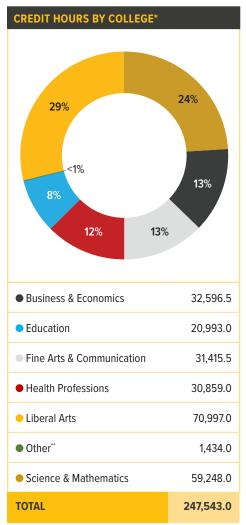


\*Percentages are rounded and may not equal 100.



**TOWSON** UNIVERSITY FACT SHEET FALL 2022 Office of Institutional Research | Office of the Provost


## STUDENT CREDIT HOURS



\*Percentages are rounded and may not equal 100. \*\*Other includes Honors College

CREDIT HOURS BY CARE			
Undergraduate	228,506.5		
Graduate	19,036.5		
TOTAL	247,543.0		
CREDIT HOURS BY INSTRUCTION LOCATION			
Main Campus	207,958.5		
Main Campus Off-Campus	207,958.5 6,179.0		
Off-Campus	6,179.0		





## DEGREES & CERTIFICATES

ТҮРЕ	2018	2019	2020	2021	2022
Bachelor's	4,609	4,619	4,701	4,628	4,529
Master's	906	887	829	989	900
Doctorate	28	23	28	30	57
Degree Total	5,543	5,529	5,558	5,647	5,486
Certificates	189	183	219	217	266
TOTAL	5,732	5,712	5,777	5,864	5,752